© 2018 https://themumeducates.com/



## English grammar, punctuation and spelling

## Paper 2: questions

First Name	
Middle Name	
Last Name	

**Total marks** 

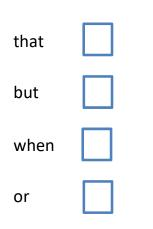
© 2018 https://themumeducates.com/

© 2018 https://themumeducates.com/

**1.** Tick the correct word to complete the sentence below.

**2.** Tick one word to complete the sentence below.

The little boy went to bed \_\_\_\_\_\_ he felt tired.



**3.** Why do the underlined words start with a **capital letter** in the sentence below?

Sarah was going to her friend's house in <u>Glasgow</u> for holiday.

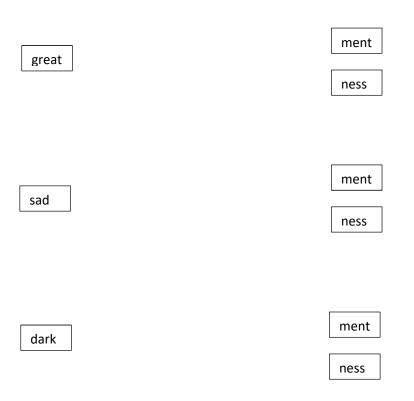
4. Circle the **adjective** in the sentence below.

The pretty girl ran to the slide.

5. Add two full stops in the correct places below.

Sarah went for shopping with her friend Sarah bought a new handbag

6. Draw a line to match each word to the suffix that turns it into a noun.



7. Write one **adverb** to complete the sentence below.

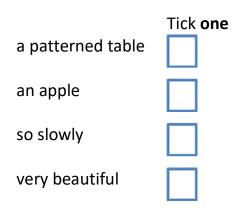
I baked the cake \_\_\_\_\_

© 2018 https://themumeducates.com/

8. Which sentence uses an exclamation mark correctly?

What an evil witch she was!	Tick one
How are you feeling today!	
What are you doing here!	
Can you help me finish homework!	

9. Tick the noun phrase below.



**10.** Circle the **verb** in the sentence below.

Julie walked slowly to school along the path.

**11.** Write an **apostrophe** in the correct place in the sentence below.

The teacher helped to display the childrens work.

12. Write one verb to complete what each child is saying.



Today, I am \_\_\_\_\_ a book.

Yesterday, I \_\_\_\_\_ my homework.

**13.** Write one sentence to describe something you see in the picture.

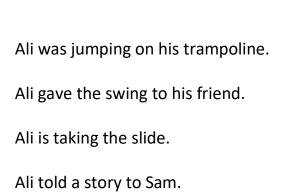
Remember to use correct punctuation.



**14.** Tick to show whether each **noun** is singular or plural.

Noun	Singular	Plural	
church			
boxes			
shirts			

15. Which sentence is written in **present** tense?



**16.** Look at where the arrow is pointing.

The packet contained red blue and green felt tips.

Which punctuation mark is needed?

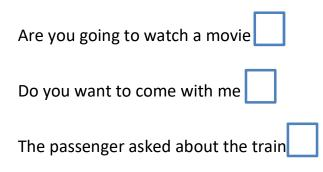
	Tick <b>one</b>
an apostrophe	
a comma	
full stop	
question mark	



**17.** Circle the **nouns** in the sentence below.

Alex's favorite food is apple.

**18.** Add a **full stop** or a **question mark** to complete each sentence below.



## **END OF TEST**